

Animal Services Advisory Board, Director's Report REGIONAL MALSERVICES Quarter 3

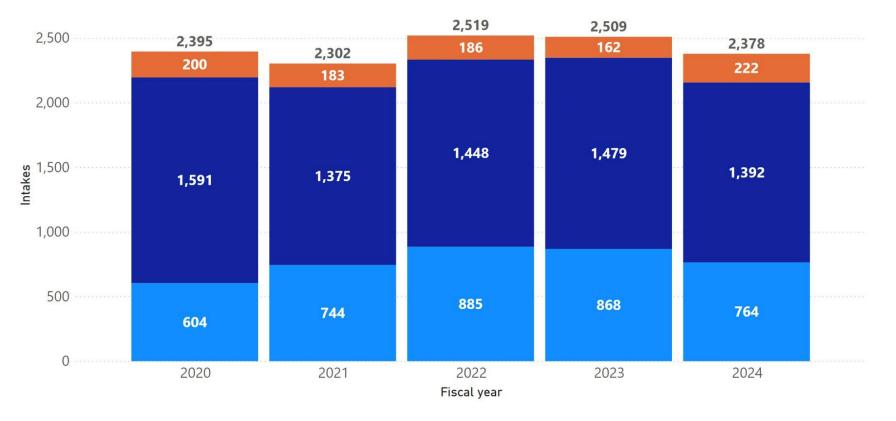


All Animals Impounded, Qtr 3

All Animals Impounded - Quarter 3

By Species - Fiscal Year

• CAT • DOG • OTHER





Animal Intake Types

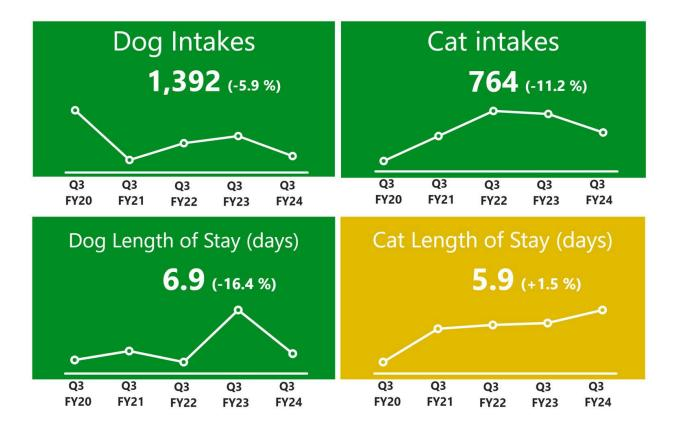
All Animals Impounded - Quarter 3

By intake type - Fiscal Year

Fiscal year ▼	CAT	DOG	OTHER	Total
2024	764	1,392	222	2,378
2023	868	1,479	162	2,509
2022	885	1,448	186	2,519
2021	744	1,375	183	2,302
2020	604	1,591	200	2,395



Average Length of Stay Per Species





All Animal Outcomes

All Animal Outcomes - Quarter 3

By Outcome Type - Fiscal Year

Outcome Type	Animal Outcomes (Current)	Animal Outcomes (Prior Year)		Trend (Last 5 years)
EUTHANIZED	75	74	+1.4 %	\searrow
OTHER	2			
REUNITED	889	817	+8.8 %	\frown
TRANSFER	979	1316	-25.6 %	
VET EUTH	17	22	-22.7 %	

Other outcomes may include: Wildlife relocated, Animals lost while in our care, and CARES animals that were transported and returned to their owner as part of the CARES program.

Chart includes all animal intakes including: Cats, Dogs, Wildlife, Livestock, small animals, reptiles, fish etc.



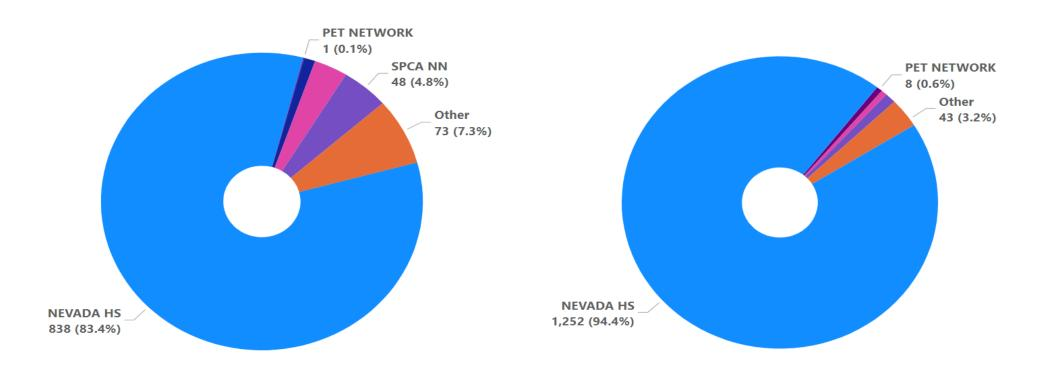
Animal Transfers to Rescue Partners

Animals transferred - Q3 Fiscal Year 2024	
Out of all animals transferred	

Animals transferred - Q3 Fiscal Year 2023 Out of all animals transferred

Rescue ● PET NETWORK ● OPTIONS VET ● RES-QUE ● SPCA NN ● Other ● NEVADA HS

Rescue • PET NETWORK • RES-QUE • SPCA NN • Other • NEVADA HS





Euthanasia Reasons

Cat Euth	Outcomes	- Quarter 3
----------	----------	-------------

Euth reason - Fiscal Year

Euth Outcomes	2023	2024
□ CAT		
MED SEVERE	5	23
MEDICAL	3	3
OWNER REQ	1	
Total	9	26

Dog Euth Outcomes - Quarter 3 Euth reason - Fiscal Year						
Euth Outcomes	2023	2024				
DOG	DOG DOG					
ADL TEST	3	6				
ANIML AGGR	4	9				
BEHAVIOR		2				
BITE		3				
HUMN AGGR	35	15				
MED SEVERE	2	3				
MEDICAL	1	1				
NO INTERST		2				
OWNER REQ	9	1				
Total 54 42						

Animal Reunifications in Field

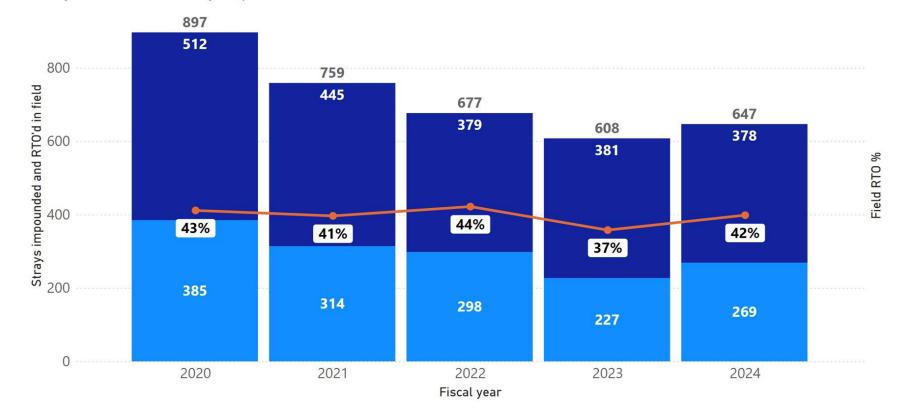


Animal Reunifications in Field

All Animals Impounded & RTO'd in Field - Quarter 3

Field RTO Outcomes - Fiscal year





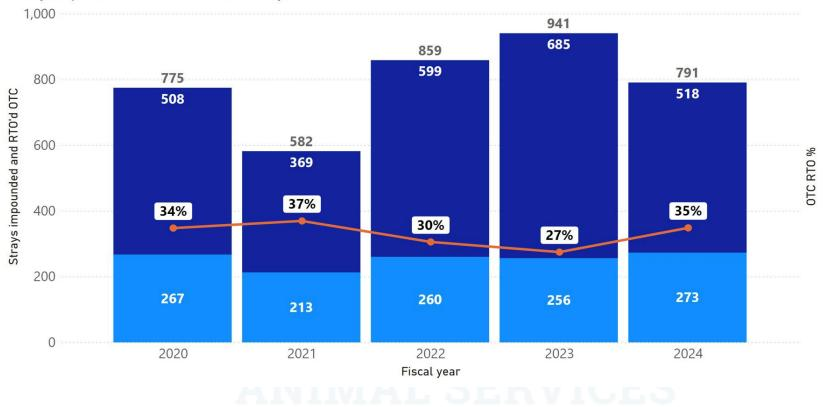


Animal Reunifications in Shelter

All Animals impounded and RTO'd at shelter - Quarter 3

Shelter RTO Outcomes - Fiscal year

• Strays impounded & RTO'd at shelter • Strays - Other Outcomes • OTC RTO %

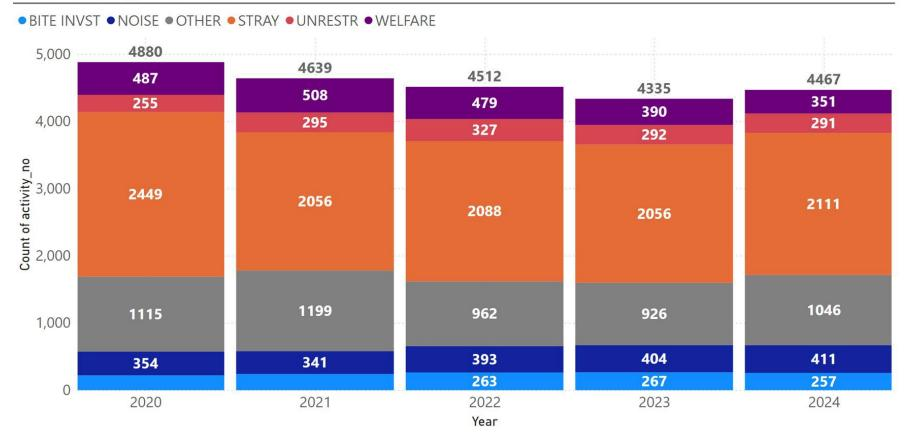




All Field Service Calls

All Activity Call Types - Quarter 3

Count of Call Type - Fiscal Year

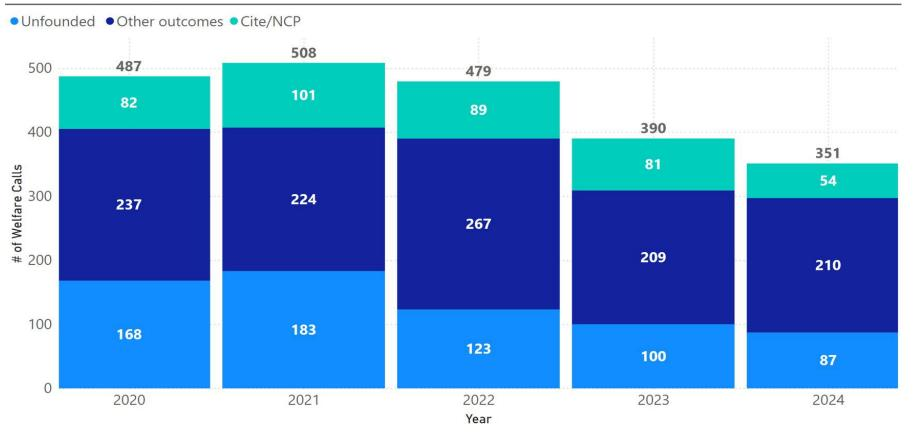




Animal Welfare Calls & Outcomes

All Welfare Activity Results - Quarter 3

Result Count - Fiscal Year





Outreach Q3 FY 2024

Jan 1, 2024 - Mar 31, 2024





Outreach Q3 FY 2024

Jan 1, 2024 ·	- Mar 31,	2024
---------------	-----------	------

Q3 FY 24 Q3 F	FY 23
---------------	-------

	CARES Support	85	117	•
	Pet food (Seniors served)	234	275	•
	Pet food (Pets served)	417	513	•
A	Vaccines Given	1,765	358	
A	Pets vaccinated	753	197	

Event Details



3


Clinics

Vaccination clinics (5)

- 753 pets served
- 515 rabies vaccines administered
- 478 microchips implanted or registered
- 1 Free senior clinic
 - 135 seniors served
 - 185 pets served

Pet food Distribution events

- 234 Unique seniors served
 417 Unique pets fed
 37% homebound seniors



4/19/2024






• •











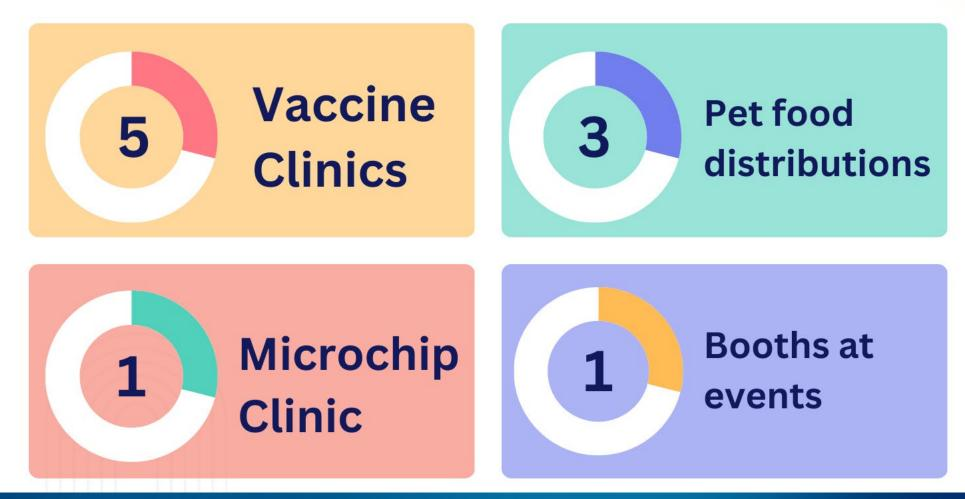








Next Quarter



4/19/2024

18



Thank You! Next Meeting July 26, 2024, 9 AM

REGIONAL ANIMAL SERVICES